Specifications

Northstar

Northstar

Wood-burning Fireplace

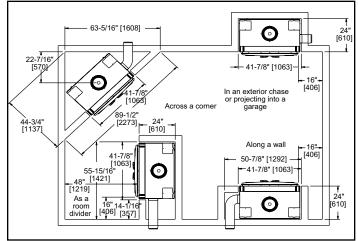


No one builds a better fire

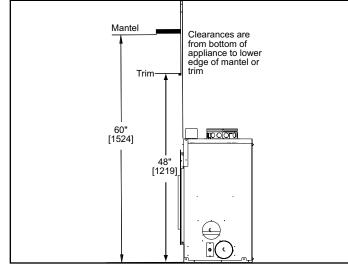
Please consult the manufacturer's installation manual for all details and requirements before making a final design layout decision.

FRONT WIDTH BACK WIDTH HEIGHT DEPTH FIREBOX OPENING MODEL Framing Actual Framing Actual Framing Actual Framing Actual NORTHSTAR 37 x 31-1/8 40 42-1/4 40 42-1/4 40-1/4 43-7/8 23-1/8 24 1"[25] 23-1/8" [587] Ŧ 11-1/8" [283] Top View 3-1/2" [89] 43-3/4" 31-1/8" [791] [1111] 16-5/8" [422] 40-1/4" [1022] <RREERREERREERREERRE 12" 6-7/8" [175] [305] 5-7/8" [149] 9-3/4" 29-1/4" [743] 1" [25] 🗕 [248] 37" [970] 1" [25]-40" [1016] 42" [1067] 43" [1092] **Right Side View** Front View

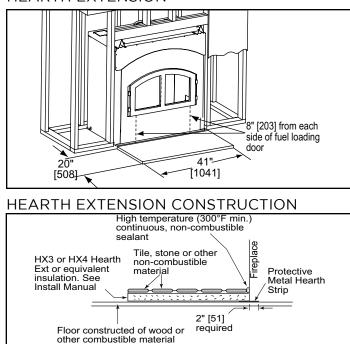
APPLIANCE LOCATION



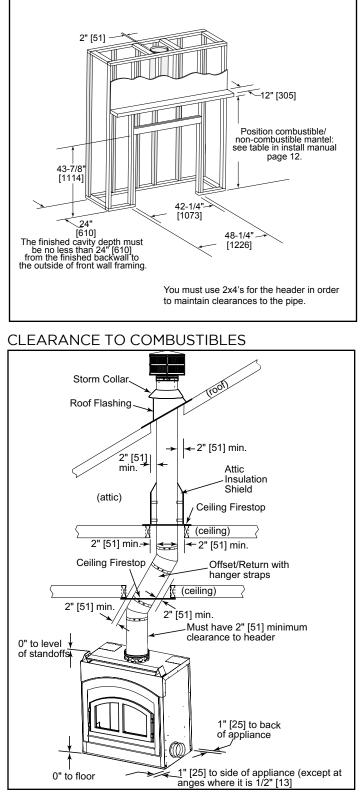
MANTEL PROJECTIONS



HEARTH EXTENSION



FRAMING DIMENSIONS



PRODUCT LISTING CODES	
US	UL 127
CAN	ULC-S610-M87

Product information provided is not complete and is subject to change without notice. Product installation must adhere strictly to instructions accompanying product to avoid risk of fire and potential injury.

Additional information can be found online at www.heatnglo.com



Lakeville, MN Phone: (800) 927-6841 Web: www.heatnglo.com

